

MODELS

# Classic 310/311



classic. luxurious. strong.

Accent your home with the beauty and richness of a Classic raised panel wood door. Our tradition of incomparable craftsmanship, blended with modern technology, provides the finest wood doors available.

300 Series, 4-4 panel, Custom stain finish

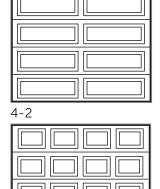
#### **DOOR CONSTRUCTION**

#### Workmanship and quality beyond comparison


- Each section is constructed of 1-3/8" thick solid wood rails and stiles. The Model 310 features DecaTrim™, optional hemlock or cedar panels; Model 311 features rails, stiles, hemlock or optional cedar panels, stiles and rails.
- Raised panels are 3/4" thick solid wood and locked into place. A variety of carved designs for raised panels are optional.
- Mortise and tenon joints, waterproof glued and steel pinned, provide lasting strength.
- Shiplap style connections between sections create a weathertight fit and assist smooth operation along with rust-resistant, hot-dipped galvanized steel tracks and hardware.

# **Specifications**


### **Panel Designs**





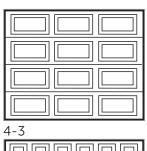



5-2





Ends are thru-drilled for carriage bolts







5-3

Double-car designs look like two single-car doors together



Carved Raised Panel Designs (optional)



2501 S. State Hwy. 121 Bus., Ste 200 Lewisville, TX 75067

wayne-dalton.com













#### Windows



Sunray



Bachelor





Sherwood

#### True divided windows



Colonial Stockton



**Elongated Stockton** 

Ruston

## **Finish Options**

Available in your choice of hemlock or cedar. Doors arrive sanded and ready to prime and paint or stain.



Hemlock



Cedar Panel

# **Limited Warranty**

The manufacturer warrants wood doors will be free from defects in material and workmanship for a period of ONE YEAR from time of delivery. A copy of this limited warranty is available from your Dealer.

Dealer Imprint Area