

# MODEL **5120** BUILDER



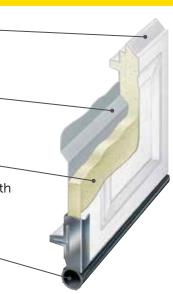
#### **DOOR FEATURES**

**Pinch-Resistant Panels** — designed to push fingers out of harms way.

**3-layer construction** – Model 5120 utilizes a ToughGard<sup>®</sup> backer.

Foamed-In-Place Polyurethane Insulation provides thermal efficiency with an R-value\* of 9.

Integral Struts add rigidity and strength for long life and smooth operation.



#### **High Cycle Spring Option**

Choose a 25,000 cycle spring for more than twice the life of a standard torsion spring.

#### TorqueMaster<sup>®</sup> Plus Counter Balance System

Contains springs safely inside a steel tube to prevent accidental release of tension that could cause injury and features anti-drop safety technology.

#### Wind Load Options wind SAFE



Available with structural reinforcements for use in coastal or high wind region.

#### Limited Lifetime Warranty




\*Wayne Dalton uses a calculated door section R-value for our insulated doors.

### **The Builder Select Series**


#### 1 **Choose Your Style**

#### Doors shown are 8'x7'. Other sizes may have different panel configurations.

| Colonial |  |
|----------|--|



Sonoma



Sonoma Ranch

Contemporary



**Choose Your Color** 

#### **Paint finishes**





White



Cascade I

Clear I

Sherwood I

Stockton III\*

Green

3





Cascade III\*

Clear III\*

Stockbridge\*

Waterton I

 $\otimes$   $\otimes$   $\otimes$   $\otimes$ 





Gray

| Alr | <br> | ^ |  |
|-----|------|---|--|
|     |      |   |  |
|     |      |   |  |
|     |      |   |  |
|     |      |   |  |
|     |      |   |  |

Brown

**Choose Your Windows** 

For Colonial and Contemporary Panels





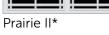




Stockton I

 $\rightarrow$  $\rightarrow$  $\rightarrow$ Waterton II\*







Stockton II\*



Waterton III\*



Williamsburg I

For Sonoma Panels

| 4 |      |  |
|---|------|--|
|   |      |  |
|   | <br> |  |

Cascade I



Stockbridge

Waterton III

| $\leftrightarrow$ | $\leftrightarrow$ |
|-------------------|-------------------|
|-------------------|-------------------|

| *    |   |
|------|---|
|      |   |
| vood | * |
| _    |   |

Sherv

42h 42h

Cascade II\*

Clear

Arched Stockton\*



Williamsburg II\*

Cascade III

Stockton I





\*Contemporary panel only

Stockton III

| Clear I |  |
|---------|--|

2222 **22**55

Arched Stockton





Waterton I

| For Ranch Panels     |                         |                                |   |                      |
|----------------------|-------------------------|--------------------------------|---|----------------------|
|                      |                         |                                |   |                      |
| Cascade II           | Cathedral II            | Clear II                       | Prairie II  | Sherwood II          |
|                      |                         |                                | $\rightarrow \rightarrow \rightarrow \rightarrow$ | ~                    |
| Stockbridge          | Stockton II             | Arched Stockton                | Waterton II                                       | Williamsburg II      |
| For Sonoma Ranch     |                         |                                |   |                      |
|                      |                         |                                |   |                      |
| Ashton IV            | Cathedral IV            | Cascade IV                     | Clear IV  | Ruston IV            |
|                      |                         |                                |   |                      |
| Sherwood IV          | Stockbridge IV (3-Lite) | Stockbridge IV (4-Lite)        | Stockford IV                                      | Stockton IV (4-Lite) |
|                      |                         |                                |   |                      |
| Stockton IV (6-Lite) | Stockton IV (8-Lite)    | Stockton IV (8-Lite<br>Arched) | Stockton IV (12-Lite)                             | Arched Stockton IV   |
|                      | 28                      |                                | 2 5   |                      |
| Waterton IV          | Williamsburg IV         | Williamsburg IV Single A       | Arch, Double Car                                  | Wyndbridge IV        |

#### The following windows are available for double car doors



| Arched Sto | ockton Sing | gle |  |
|------------|-------------|-----|--|

**Glass Options** 



Clear



Gray Tinted

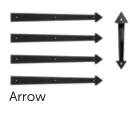


Satin Etched Privacy



Obscure

#### **Choose Your Decorative Hardware** 4



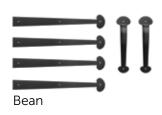
Conifer

Aspen









Spear

Colonial panel, White finish, Clear I windows

## **Builder Solutions from Wayne Dalton**

We have developed the entire Wayne Dalton Builder Solutions System to make it easier for you to add value and enhance the market appeal of your homes. By offering beautiful garage doors, smart garage door openers, and storm protection, Wayne Dalton supplies a system of products that differentiate homes.

Our innovative products are designed to be the safest, most durable, beautiful, and best engineered in the industry.



2501 S. State Hwy. 121 Bus., Ste 200 Lewisville, TX 75067

wayne-dalton.com



DISTRIBUTED BY:

© 2022 Wayne Dalton, a Division of Overhead Door Corporation. Consistent with our policy of continuing product improvement, we reserve the right to change product specifications without notice or obligation. Item 321798 08/22